

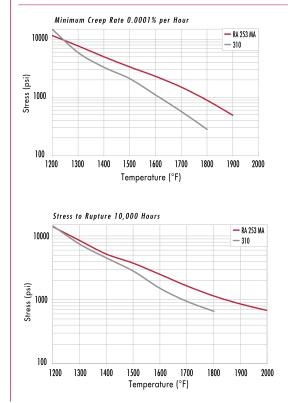
RA 253 MA® Advantages


- The main difference between RA 253 MA and 310 stainless steel are the additions of cerium, silicon and nitrogen to RA 253 MA. RA 253 MA also has a lower content of nickel and chromium making it less susceptible to fluctuating commodity prices.
- The micro-alloyed addition of cerium in addition to silicon gives RA 253 MA excellent oxidation resistance up to 2000°F, which is comparable to 310 stainless.
- Due to the additions of carbon and nitrogen, the creep strength of RA 253 MA is over twice that of 310 stainless at temperatures above 1600°F.
- RA 253 MA is ASME section VIII, Div 1 approved for pressure vessels up to 1650°F, while 310 is only approved up to 1500°F.
- RA 253 MA and 310 are assigned to the same P group in ASME Section IX. This is P Number 8 Group 2.
- RA 253 MA is welded with RA 253 MA matching composition weld filler, available from Rolled Alloys in FCAW, GTAW, GMAW, and SMAW.
- RA 253 MA can also be welded to other 300 series stainless steels using the RA 253 MA weld filler or to higher nickel alloys using the RA333 weld filler to maintain similar strength in the weld compared to the RA 253 MA base metal.
- Rolled Alloys stocks a complete range of RA 253 MA products including plate, sheet, round bar, pipe, and welding consumables.

Chemical Composition, %

| | Cr | Ni | Si | Mn | N | C | Ce | Fe |
|--------------------------|------|------|-----|-----|------|------|-----|---------|
| RA 253 MA® UNS S30815 | 21.0 | 11.0 | 1.7 | 0.6 | 0.17 | 0.08 | 004 | balance |
| 310 UNS S31008 | 25.0 | 20.0 | 0.5 | 1.6 | - | 0.05 | - | balance |

Creep-Rupture Properties





<u>Creep Test</u>: Ring specimens subjected to a temperature of 1800°F under the stress of their own weight for total of 32 hours.

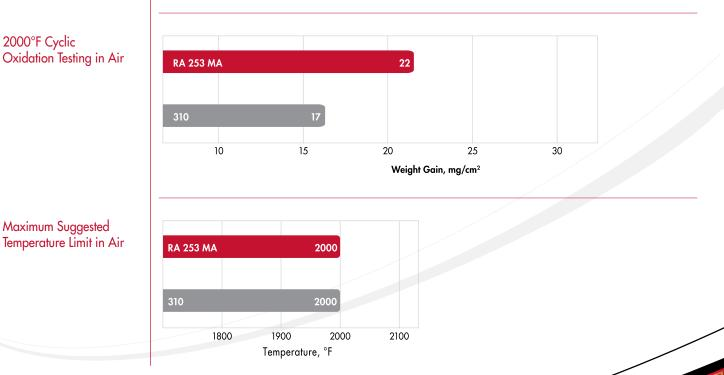
Typical Tensile Properties, Plate

| | Temperature | | 70 °F | 1200 ° F |
|-----------|-----------------------------|-----|-------|-----------------|
| RA 253 MA | Ultimate Tensile Strength, | ksi | 87 | 56.4 |
| | 0.2% Offset Yield Strength, | ksi | 45 | 23.0 |
| 310 | Ultimate Tensile Strength, | ksi | 75 | 54.1 |
| | 0.2% Offset Yield Strength, | ksi | 30 | 20.7 |

ASME Section VIII Div. 1 Maximum Design Allowable Stresses

1200 1350 1500 1650 1100 Temperature °F RA 253 MA ksi 9.0 5.2 2.4 1.3 0.71 7.6 4.0 1.7 0.75 310H* ksi _

*310H is only approved to 1500°F. Values for 310H are used in this comparison as they have higher values than 310 straight grade.



2000°F Cyclic

Maximum Suggested Temperature Limit in Air

a registered trademark of Rolled Alloys • 253 MA is a register



The Global Leader in Specialty Metals

© 2011 Rolled Alloys Bulletin No. 144USe 10/12

The data and information in this printed matter are believed to be reliable. However, this material is not intended as a substitute for competent professional engineering assistance which is a requisite to any specific application. Rolled Alloys makes no warranty and assumes no legal liability or responsibility for results to be obtained in any particular situation, and shall not be liable for any direct, indirect, special, or consequential damage therefrom. This material is subject to revision without prior notice